

Super II[™]


ENERGY EFFICIENT, FULL-RATED, HIGH-PERFORMANCE PUMP SERIES



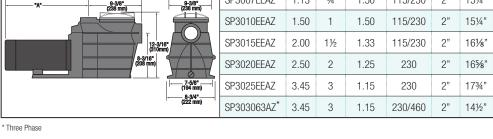
Performance of a lifetime.

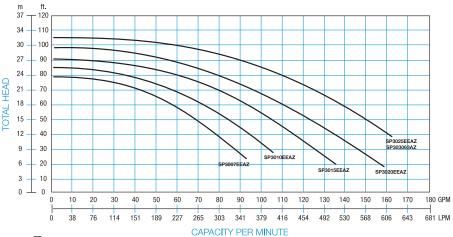
Power your system with the energy efficient, full-rated Super II pump series from Hayward. These efficient, high performance pumps are built to last and engineered to perform even under the most demanding conditions.

Convenient features include a see-through cover so pool owners know exactly when to empty the extra-large debris basket. Performance features include full-flow hydraulics that allow greater flow at a lower cost of operation and a housing design that makes it as quiet as it is dependable.



| OVERALL DIMENSIONS | MODEL | Total HP | Full Rate HP | Service Factor | Voltage | Pipe Size | DIM "A" |
|--|-------------|-------------|--------------------|-------------------|---------|--------------|------------|
| "A" 9-3/6" (238 mm) (| SP3007EEAZ | 1.13 | 3/4 | 1.50 | 115/230 | 2" | 15¼" |
| | SP3010EEAZ | 1.50 | 1 | 1.50 | 115/230 | 2" | 15¼" |
| | SP3015EEAZ | 2.00 | 1½ | 1.33 | 115/230 | 2" | 161⁄8" |
| | SP3020EEAZ | 2.50 | 2 | 1.25 | 230 | 2" | 165⁄8" |
| | SP3025EEAZ | 3.45 | 3 | 1.15 | 230 | 2" | 17¾" |
| | SP303063AZ* | 3.45 | 3 | 1.15 | 230/460 | 2" | 14½" |







To take a closer look at Hayward Pumps, go to www.haywardnet.com or call 1-888-HAYWARD









Super II 155-Cubic-

is more like a bucket. The

Super II Pump Series features

impressive leaf-holding capacity.

Rigid construction includes load-

extender ribbing for free-flowing

operation, even under extra-heavy

Inch Basket

